VC6050





When precision matters.®

VC6050 High Precision Full GNSS Spectrum Choke Ring Antenna

Frequency Coverage: L1/L2/L5/G1/G2/G3/E1/E5/E6/B1/B2/B3 + L-Band

Overview

The patented VeraChoke 6050 antenna is a full GNSS spectrum antenna. It has consistent performance (gain, axial ratio, PCV, and PCO) across the full bandwidth of the antenna. It provides the lowest axial ratios (horizon to horizon, over all azimuths) across all GNSS frequencies (<0.3 dB at zenith, <3 dB typ. at horizon). It has an exceptional front to back ratios, high efficiency (>80%), a tight PCV, and near constant PCO for all azimuth and elevation angles, over all inband frequencies.

The VC6050 provides high receive gain over the full GNSS spectrum: Low GNSS band (1164 MHz to 1300 MHz), L-band correction services (1525 MHz to 1559 MHz) and High GNSS band (1559 MHz to 1610 MHz).

It has a robust pre-filtered LNA, with high IP3 to minimize de-sensing from high-level outof-band signals, including 700MHz LTE, while still providing a low noise figure.

The antenna is compatible with both large and small SCIGN radomes.



Applications

- Survey
- RTK / PPP systems
- High Precision GNSS systems
- Reference Networks
- Monitoring Stations

Features

- Low axial ratios from horizon to horizon
- Geo ++ Calibrated
- Very tight Phase Center Variation (<1mm)
- Low current (45mA)
- Invariant performance from: +2.7 to 24 VDC

Benefits

• Consistent performance across all frequencies

- Extreme precision
- Excellent multipath rejection
- IP67, REACH, and RoHS compliant

About Tallysman: With global headquarters and manufacturing in Ottawa, Canada, Tallysman is a leading manufacturer of high-precision antennas and components for Global Navigation Satellite System (GNSS) applications. Tallysman's mission is to support the needs of a new generation of positioning systems by delivering unprecedented antenna precision at competitive prices. Learn more at www.tallysman.com

Contact us: info@tallysman.com T: +1 613 591-3131

VC6050 High Precision Full GNSS Spectrum Choke Ring Antenna

Frequency Coverage:

L1/L2/L5/G1/G2/G3/E1/E5/E6/B1/B2/B3 + L-Band

Antenna

Technology

Wideband Quadrature RHCP Element

		Gain	Axial Ratio	
		dBic typ. at Zenith	dB at Zenith	
GNSS				
	L1	8	0.2	
GPS / QZSS	L2	8	0.3	
	L5	8	0.3	
	G1	8	0.3	
GLONASS	G2	8	0.3	
	G3	8	0.3	
	E1	8	0.2	
Galileo	E5A	8	0.3	
Gameo	E5B	8	0.3	
	E6	8	0.3	
	B1	8	0.2	
BeiDou	B2	8	0.3	
BeiDou	B2a	8	0.3	
	B3	8	0.3	
IRNSS / NavIC	L5	8	0.3	
QZSS	L6	8	0.3	
L-Band Services (1525 M	Hz - 1559 MHZ)	8	0.3	
Satellite Communicati	ons			
Iridium		-	-	
Globalstar		-	-	
Other				
Axial Ratio at 10°	2 - 3.5 dB	Efficiency	>80%	
Phase Center Var.	≤1 mm			

Mechanicals

Size	Small Radome: 378mm D x 150.8mm H SCIGN Radome: 378mm D x 255.6mm H
Weight	5.4 kg
Mount	5/8"x 11 TPI female
Radome	SCIGN Compatible

Environmental

Operating Temperature	-40°C to +85°C
Storage Temperature	-
Vibration	MIL-STD-810E - Method 514.5
Shock	-
Salt Fog	MIL-STD-810G - Method 509.6
IP Rating	IP67 Housing
Compliance	IPC-A-610, FCC, RED / CE Mark, RoHS, REACH
IP Rating	IP67 Housing

Warranty:

Parts and Labour

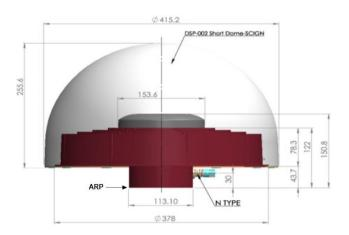
One year (Extended warranty available)

Low Noise Amplifier (LNA) - Measured at 3V and 25°C

Frequency Bandwith		Out of Band Rejection		
		Upper Band	Lower Band	
1525-1606 MHz	1165-1300 MHz	=1400MHz 16dB =1430MHz 23dB =1462MHz 30dB <1480MHz >20dB >1690MHz >40dB =1710MHz 77dB >1710MHz 76dB =1835MHz 67dB	<800MHz >60dB <900MHz >45dB <1000MHz >20dB	
Architecture Pre-filtered				
Gain	50 dB			
Noise Figure	2.0dB typ. at 25°C			
VSWR	<1.5:1 max			

VSWR	<1.5:1 max
Supply Voltage Range	+2.7 to 24VDC nominal
Supply Current	<45mA (50dB gain)
ESD Circuit Protection	15 Kv air discharge
P 1dB Output	+12 dBm
Group Delay	<10 ns

Mechanical Diagram



Ordering Information

Part Number

33-VC6050-zz-dd

zz = Connector: 01 = TNC (f) connector 14 = N-Type connector dd = SCIGN radome: blank = no SCIGN radome 01 = with short SCIGN radome

Please refer to our **Ordering Guide** to review available radomes and connectors at: https://www.tallysman.com/resource/tallysman-ordering-guide/

© 2019 Tallysman Inc. All rights reserved. Tallysman, the "When Precision Matters" tag line and the Tallysman logo are trademarks or registered trademarks of Tallysman Inc. and/or its affiliates in Canada and certain other countries. All other trademarks mentioned in this document are the property of their respective owners. The information presented is subject to change without notice. Tallysman assumes no responsibility for any errors or omissions in this document. Tallysman Wireless Inc. hereby disclaims any or all warranties and liabilities of any kind.

and habilities of any kind.

www.tallysman.com

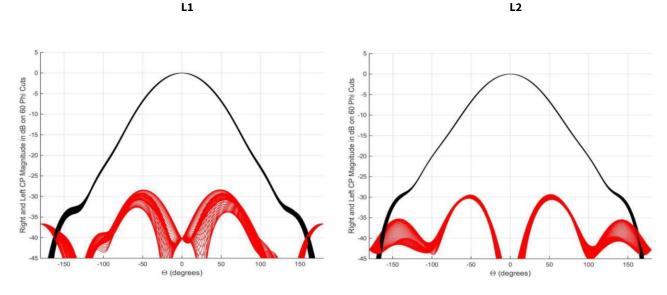
VC6050

VC6050 High Precision Full GNSS Spectrum Choke Ring Antenna

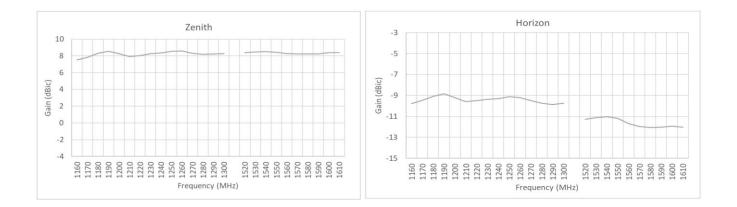
Frequency Coverage: L1/L2/L5/G1/G2/G3/E1/E5/E6/B1/B2/B3 + L-Band

Antenna Radiating Performances

Normalized Radiation Patterns



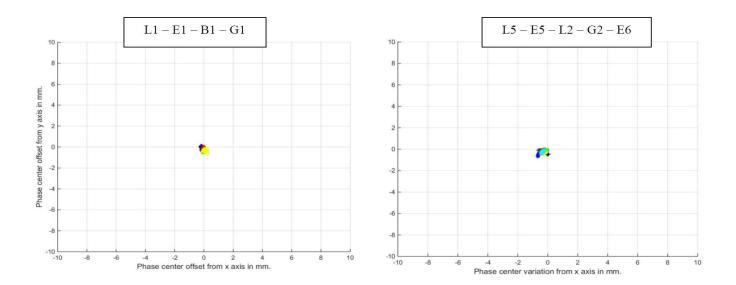
Gain



About Tallysman: With global headquarters and manufacturing in Ottawa, Canada, Tallysman is a leading manufacturer of high-precision antennas and components for Global Navigation Satellite System (GNSS) applications. Tallysman's mission is to support the needs of a new generation of positioning systems by delivering unprecedented antenna precision at competitive prices. Learn more at www.tallysman.com

Contact us: info@tallysman.com T: +1 613 591-3131





Axial Ratio (dB)

Elevation	L5 - E5a	E5b - B2 - G3	L2 - G2	B3	E6	L1 - E1 - B1	G1
Zenith	0.3	0.3	0.3	0.3	0.3	0.2	0.3
30°	2	1.8	1.8	1.8	2	2	2.5
10°	2.5	2.25	2	2	2	3	3.5



Contact NavtechGPS for product details. www.NavtechGPS.com +1-703-256-8900 • 800-628-0885 • info@navtechgps.com

© 2019 Tallysman Inc. All rights reserved. Tallysman, the "When Precision Matters" tag line and the Tallysman logo are trademarks or registered trademarks of Tallysman Inc. and/or its affiliates in Canada and certain other countries. All other trademarks mentioned in this document are the property of their respective owners. The information presented is subject to change without notice. Tallysman assumes no responsibility for any errors or omissions in this document. Tallysman Wireless Inc. hereby disclaims any or all warranties and liabilities of any kind.

www.tallysman.com